DBBC3 A Full Digital Implementation of the VLBI2010 Backend

G. Tuccari

DBBC3

- Project supported by EU Radionet3
- Partner:

INAF – Italy

MPIfR - Germany

OSO – Sweden

Formally starting date July 2012, 3 years

Background

- Astronomic VLBI requires improvement in the overall sensitivity (4Gbps EVN, mmVLBI)
- Geodetic VLBI requires improvement in delay determination (VLBI2010)
- Current state of the art technologies offer new opportunity
- Two generation of the DBBC system represent a good platform

DBBC Evolution

DBBC1 2004 - 2008

in: 4 x IF-512MHz

out: **DDC** 16xbbc(1-2-4-8-16MHz)@32MHz

0.512/1.024Gbps

DBBC2 2007 – to date

in: 4 x IF-512/1024MHz

out: **DDC** 16xbbc(1-2-4-8-16MHz)@32MHz

PFB 4 x 16 x 32MHz@64MHz

4.096/8.192Gbps

DBBC2010 2009 – to date

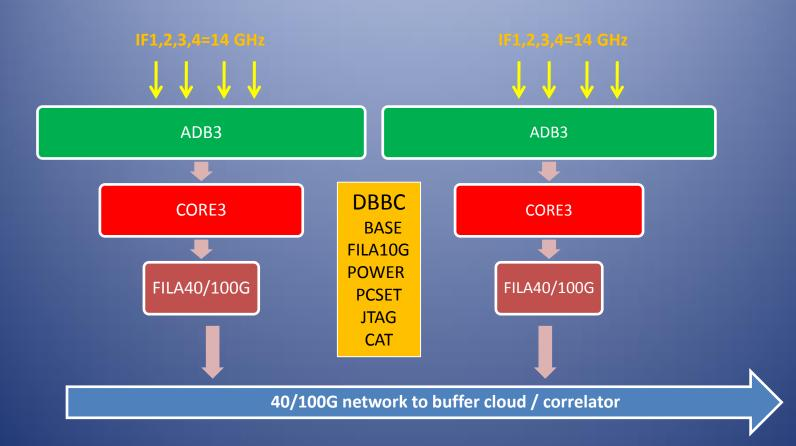
in: 8 x IF – 512/1024MHz

out: PFB / DSC 16.384/32.768Gbps

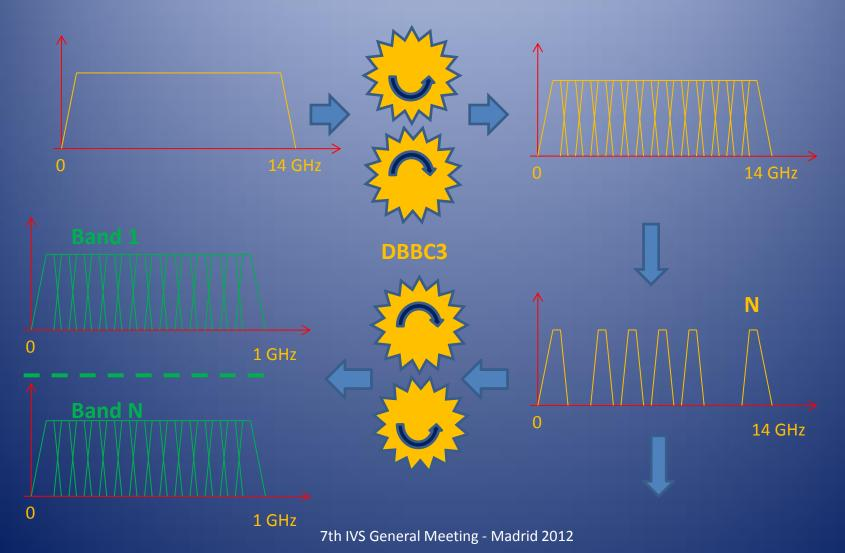
DBBC3 General Performance

- Number of Input IF: 4
- Instantaneous bandwidth each RF: 14 GHz
- Sampling representation: 8 bit
- Processing capability: max 10 TMACS (multiplication-accumulation per second)
- Output: max 1.4 Tbps (64b/66b encoded)
- Compatibility with existing DBBC environment

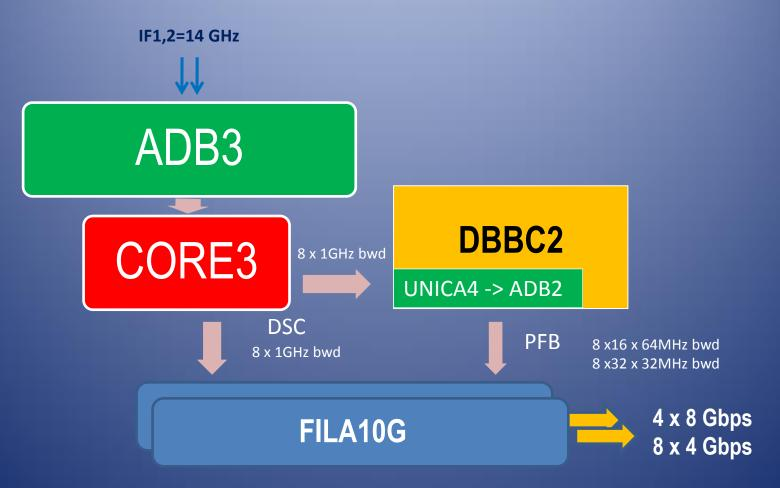
DBBC3 General Architecture



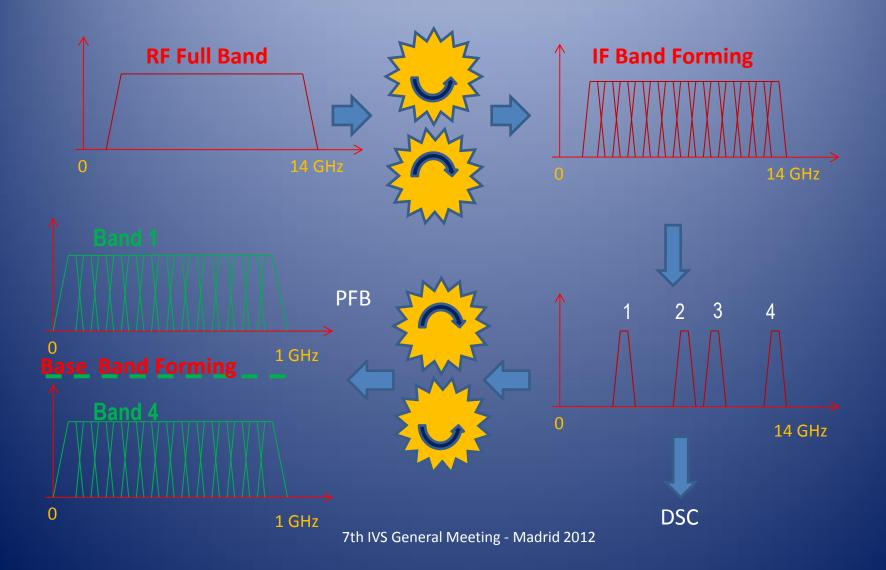
Full Band Digital Direct Conversion (each RF band)



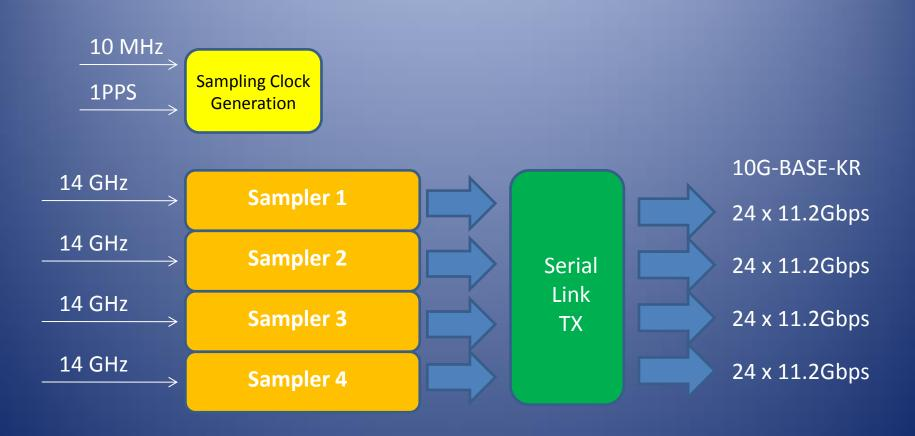
DBBC3 Architecture to support VLBI2010



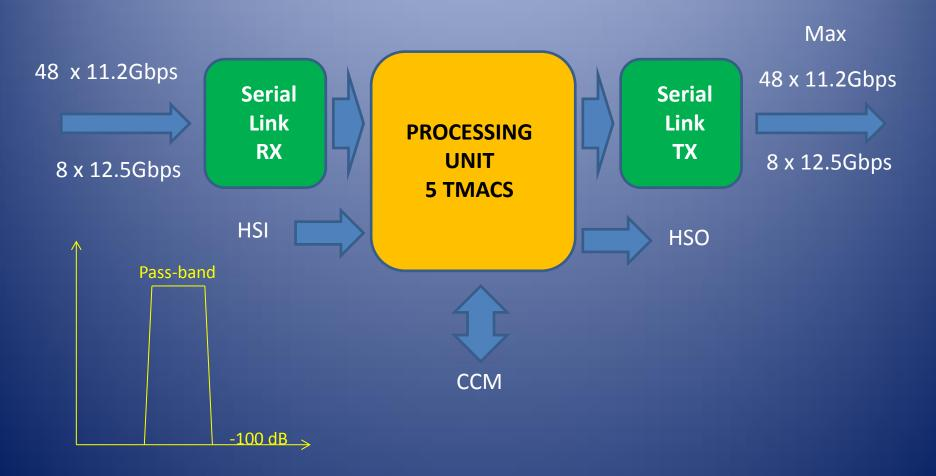
VLBI2010 Conversion Chain (each polarization)



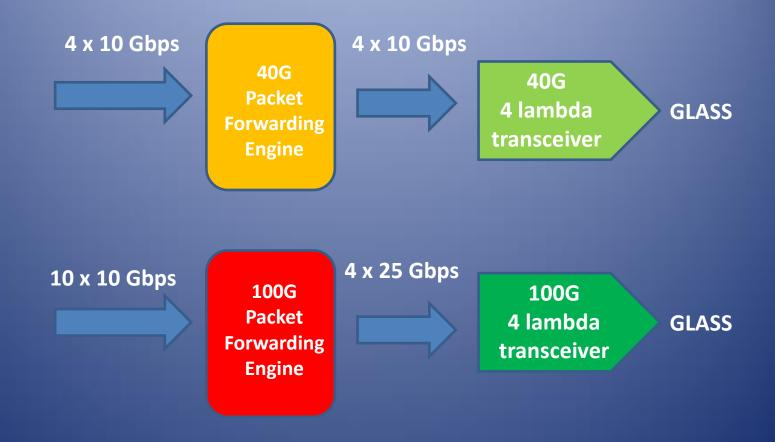
ADB3 Sampler



CORE3



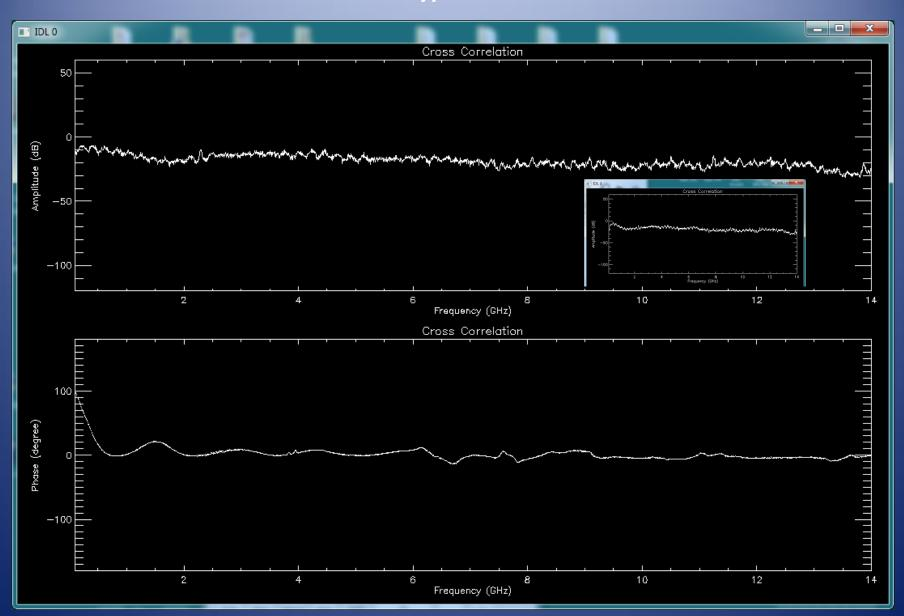
FILA40/100G



Status and planning

- ADB3 project underway: second series with two prototypes available
- Measurements in lab showed good performance in cross-correlation amplitude and phase
- Test in antenna as soon as available 2-14 GHz feeds
- Core3 firmware for VLBI2010: 4 IF forming under development, tunable 100dB class pass-band filters
- The project must produce deliverables in 3 years

ADB3 – Prototype second series



THANK YOU – Questions?